MiCAT Planner is Mitutovo's latest software development for fast and efficient CMM part programming. Operation of MiCAT Planner is easy and intuitive. Programs are made with a few mouse clicks in minutes instead of hours or days.

WORKFLOW:

- 1) Load design model
- 2) Select CMM system configuration
- 3) Part placement via virtual alignment
- 4) Measurement program
- 5) Generate MCOSMOS Geopak part program

Mitutoyo Controlled Open Systems for Modular Operation Support

MCOSMOS has three choices of module configuration. From the basic MCOSMOS-1 to the advanced MCOSMOS-3, choose a configuration for your measurement applications.

Geopak (Basic geometry module) Provides an easy graphical console to the operator by the use of tool bars and windows which can be personalized to the operator's preference. Its graphically enhanced display provides step-by-step, on-screen wizards that prompt the operator, allowing even inexperienced users to create routines to measure parts.



MSURF software enables users to perform operations from measurement to evaluation on the same platform when the non-contact line laser probe, SurfaceMeasure, is used. Three types of software are provided according to the task:

MSURF-S: Calculates point cloud data measured by a CNC CMM with SurfaceMeasure. Generates scanning paths by defining the scanning start position, length and width.

MSURF-I: Conducts analysis or comparison verification of measured point cloud data in reference to nominal data (supporting CAD data import).

MSURF-PLANNER: Creates measurement macros (surface form, feature form) for the line laser probe from 3D CAD data. Optimized data (travel path, number of probe head revolutions, etc.) of a measurement.

Design Model Support:

- STEP (included)
- SAT (included)
- IGES (option)
- Siemens NX (option)
- CATIA V4 (option) CATIA V5 (option)
- CREO (option)
- Parasolids (option)
- SOLIDWORKS (option)
- VDAFS (option)

In order to generate a measurement plan, GD&T information attached to the 3D Design Model is needed. Design Model formats marked "w/PMI" will read GD&T information created in the CAD system and stored in the Design Model file. Design Model formats without PMI can be annotated with GD&T in MiCAT Planner. Design Model Support:

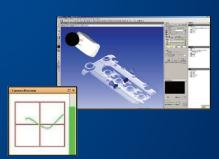
Siemens NX w/PMI

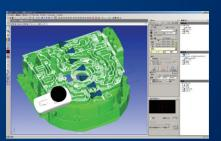
- CATIA V5 w/PMI
- CREO (PRO/E) w/PMI SOLIDWORKS w/PMI
- ACIS (SAT)



CAT1000P significantly facilitates the programming of measurement tasks during the GEOPAK learn mode. All data for measuring parts and tolerance evaluations are taken accurately from the CAD model via pointing device (mouse, trackball, etc.) selection. The same principles apply for programming probe paths (clearance and measurement), while at the same time, using the nominal directly off the CAD model for tolerance

MCOSMOS Coordinate Measuring Machine Software							
		Manual					
	MCOSMOS-1	MCOSMOS-2	MCOSMOS-3	MCOSMOS-M			
EOPAK	•	•	•	•			
AT1000P	A	•	•	_			
AT1000S	A	•	•	A			
anpak	A	A	•	A			
earpak	A	A	A	_			
IAFIS*	A	A	A	_			





Included in the Gold Care Program:

- A Second Year Extended Warranty
- A Five-year Extended Warranty for Manual CMMs
- Two-year Bronze Calibration Agreement*
- Five-year Software Technical Phone Support
- One seat at Mitutovo Institute of Metrology Class
- MeasurLink® Pro Edition Quality Data Management Software*
- MITUTOYO Eco-Fix® or Opti-Fix® Starter Fixture Kit
- MITUTOYO Starter Stylus Kit (Included with Touch Probe Machines)

Qualifying machines include CRYSTA APEX S 500/700/900/1200, CRYSTA-PLUS MANUAL 500/700, QV-APEX 302/404/606 and QV-APEX 302TP/404TP/606TP

* Not included with the CRYSTA-PLUS MANUAL 500/700

Digital Scale and DRO Systems

** CRYSTA-APEX S 500/700/900/1200

Vision Measuring Systems

Bulletin No. 2242





Mitutoyo





Small Tool Instruments

Find additional product literature and our product catalog

www.mitutoyo.com

Packages are valued at up to \$20,000 and

bundled at our base machine price.

To learn more visit MITUTOYO.COM/GETGOLD

Coordinate Measuring Machines

Note: All information regarding our products, and in particular the illustrations, drawings, dimensional and performance data contained in this printed matter as well as other technical data are to be regarded as approximate average values. We therefore reserve the right to make changes to the corresponding designs. The stated standards, similar technical regulations, descriptions and illustrations of the products were valid at the time of printing. In addition, the latest applicable version of our General Trading Conditions will apply. Only quotations submitted by ourselves may be regarded as definitive. Specifications are subject to

Mitutoyo products are subject to US Export Administration Regulations (EAR). Re-export or relocation of our products may require prior approval by an appropriate governing authority.

Designations used by companies to distinguish their products are often claimed as trademarks. In all instances where Mitutoyo America Corporation is aware of a claim, the product names appear in initial capital or all capital letters. The appropriate companies should be contacted for more complete trademark

Mitutoyo America Corporation

www.mitutovo.com One Number to Serve You Better 1-888-MITUTOYO (1-888-648-8869)

M³ Solution Centers:

Aurora, Illinois (Headquarters) Boston, Massachusetts Charlotte, North Carolina Cincinnati, Ohio Detroit, Michigan Los Angeles, California Birmingham, Alabama Seattle, Washington Houston, Texas

Introducing Mitutoyo's Full Line of Coordinate Measuring Machines

1-888-mitutoyo | www.mitutoyo.com © 2017 Mitutoyo America Corporation, Aurora IL 3M 0517-01 • Printed in USA • May 2017

ensors

CRYSTA-Plus M

- Smooth operation utilizing high-precision air bearings and lightweight moving members.
- Continuous fine feed over the entire measuring range.
- One-touch air clamp for each axis.
- Includes Gold Care

Axis	443	574	7106
Χ	15.74"	19.68"	27.55"
Υ	15.74"	27.55"	39.36"
Z	11.81"	15.74"	23.62"

Accuracy starting at: (3.0+4.0L/1000) um



CRYSTA-Apex S 500/700/900

The higher accuracy specification of the CRYSTA-Apex S gives it more than double the effective measuring range in terms of accuracy-quarantee capability.

Axis	544	574	776	7106	9106 [9108]	9166 [9168]	9206 [9208]
Χ	19.68"		27.55"		35.43"		
Υ	15.74"	27.55"		39.	.36" 62.99" 78		78.73"
Z	15.	74"	23.	62" 23		62"[31.49"]	

Standar Accuracy starting at: (1.7 + 3L/1000) µm



CRYSTA-Apex S 1200/1600/2000

Axis	121210	122010	123010		163012 [163016]	164012 [164016]
Χ	47.24"		47.24"	62.99"		
Υ	47.24"	78.73"	118.10"	78.73"	118.10"	157.47"
Z	39.36"		39.36"	47.24" [62.99"]		9"]

Axis	203016	204016		
Χ	78.73"			
Υ	118.10"	157.47"		
Z	62.99"			

Accuracy starting at: (2.3 + 3L/1000) µm



STRATO-Apex

The series guarantees high accuracy. High acceleration is achieved with improved rigid air bearings on all axial guideways. The scale systems on Mitutoyo high-precision models utilize a high-performance linear encoder for detecting axis position.

Axis	574	776	7106	9106	9166	162012 [162016]	163012 [163016]
Χ	19.68"	27.55"	27.55"	35.43"	35.43"	62.99"	62.99"
Υ	27.55"	27.55"	39.36"	39.36"	62.99"	78.73"	118.10"
Z	15.74"	23.62"	23.62"	23.62"	23.62"	47.24"	[62.99"]

Accuracy starting at: $(0.7 + 2.5L/1000) \mu m$



LEGEX

ccuracy

All LEGEX Ultra-accuracy series CMMs are equipped with temperature compensation and do not require a temperature-controlled room. Accuracy is guaranteed within the range of 18 to 22°C.

	Axis	574	774	776	9106
)	Χ	19.68"	27.	55"	35.43
	Υ		27.55"		39.36
	Z	15.74"		23.62"	

Accuracy starting at: (0.28 + L/1000) µm



CRYSTA-Apex EX T (PH20)

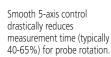
Axis	EX 544T	EX 574T	EX 776T	EX 7106T	EX 9106T	EX 9166T	EX 9206T
Χ	19.	68"	27.	55"		35.43"	
Υ	15.74"	27.	55"	39.	36"	62.99"	78.73"
Z	15.	74"			23.62"		

Accuracy starting at: (2.2 + 3L/1000) µm

Accuracy starting at: (2.9 + 4L/1000) µm

CRYSTA-Apex EX R (REVO)

(İS	EX121210R	X122010R	EX123010R
(47.24"	
′	47.24"	78.73"	118.10"
-		39.36"	



MACH

The MACH-3A and MACH-V maximize machining operations by performing in-line or near-line highspeed coordinate measuring in conjunction with your CNC machine tools. MACH Ko-ga-me is a compact, 3D CNC measuring system. Use for stand-alone applications or integrate into cells.

Axis	Ko-ga-me	3A 653	V9106
Χ	4.72"	23.62"	35.43"
Υ	4.72"	19.68"	39.36"
Z	3.14"	11.02"	23.62"

Accuracy starting at: (0.7 + 2.5L/1000) µm







CARBapex / CARBstrato

The CARBapex and CARBstrato series is a lineup of costeffective horizontal, large CNC CMMs and offers the world's largest class measurement range, making it possible to measure car bodies.

Axis	CARBapex 401420	CARBapex 601420D	CARBstrato 401420	CARBstrato 601420D
Χ	157.47"	236.21"	157.47"	236.21"
Υ	55.11"	55.11"	55.11"	55.11"
Z	78.73"	78.73"	78.73"	78.73"

Accuracy starting at: (15+ 20L/1000) < 70µm



Fixture Kits



The entry-level Mitutoyo Eco-Fix Kit S version is comprised of a 250mm x 250mm base plate footprint and 59 total components in the system. The Eco-Fix Kit L is a larger version and built for more complex part fixturing applications (measuring 500mm x 400mm in base plate footprint and a total of 98 total components in the system).

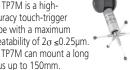


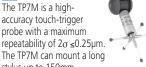
BASIC 1 - K651377



BASIC 2 - K651354

accuracy touch-trigger probe with a maximum repeatability of $2\sigma \le 0.25 \mu m$. The TP7M can mount a long stylus up to 150mm.





The SP25M is comprised of two sensors in a single housing. Users can switch between a choice of five scanning modules (which can carry M3 styli with lengths from 20 mm to 400 mm) and an adaptor module that is compatible with Renishaw's TP20 range of probe modules.

The 5-axis operation reduces time required for probe rotational moves and allows more flexible positioning. This also ensures easy access to workpieces and saves time during programming and measurement

Book

a

High speed 5-axis scanning (max. 500mm/s) surpasses 3-axis control. supporting high-speed sampling of up to 4.000 points/sec and allowing data acquisition of measurement points during high-speed scanning.

SurfaceMeasure

Non-contact laser probes automatically adjust the laser intensity and camera sensitivity for environment and workpiece material.

The laser system can be utilized in prototyping and production

The QVP probe performs form measurement by image processing micro geometry that cannot be measured by a contact-type probe or flexible bodies that are easily deformed by

slight measuring forces.

The SurfTest probe allows the CMM to take

SurfTest

surface finish measurements using the PH10M autojoint probe head, allowing the probe to be changed from the ACR3 change rack. This streamlines the measuring process

ACR3

CKS

0

essories

The ACR3 provides a passive means to automatically exchange probes without the need for regualification. The ACR3 uses an autojoint connector to attach probes and extensions to the PH10M PLUS and PH10MQ PLUS. The ACR3 is a four port unit where two can be linked together allowing eight different probes or extensions to be stored in the rack providing more capability.

FCR25

FCR25 racks are for automated changing of SP25M scanning and touch-trigger modules. A range of module changing systems allows any of the SP25M system elements to be stored in each



six probe modules for automatic changing.

MCR20

changing

MCR20 module

rack is designed to

securely store up to

SCR200 The SCR200 provides automatic, high-speed changing between up to six TP200 stylus modules.

